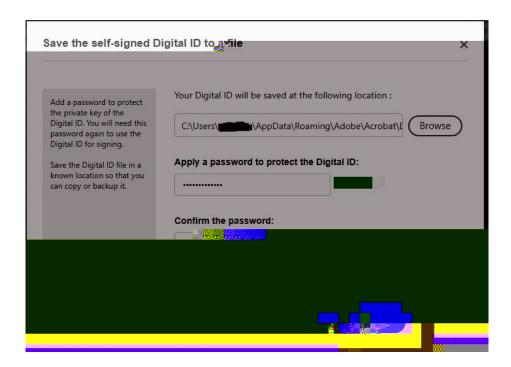
5	Fil at the infamation needed to a category as a	al dicital 1	D Fatorse	rfillmana	
•	Ogarizational Unit (Department), Ogarization Nam		_		addess
	Curtry(lease it as US - UNIED SIAIES), Key Alg	D	na	ma	na

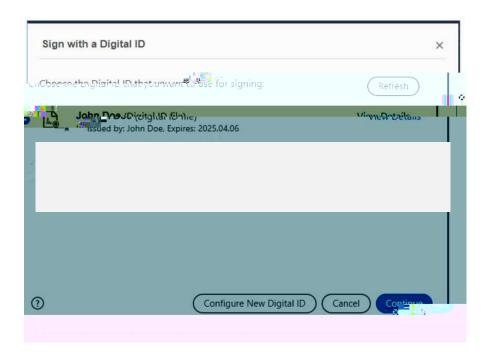
ma

4 Selectthe option Save to File and dick Continue

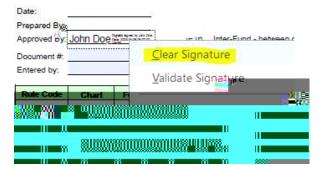
6 Next, addapsswordforyour Digital ID Youwill need this password each time you signa document. Donot share without less



7. Select the Dyoujust aceated in a der to apply the signature to the formand dick Continue



12 Torenoveyour signature, right dick on your digital ID and say "Clear signature"



13 Fyorfomhasa "Submit Form" button at the top



This process is suitable for a PDF formalie ady containing a signature field i.e. ETemplate or Accounts
Psychie Voucher Form Example:


The red line on the top left corner of the field indicates the field is a signature field

- 1. Clickthe Signature field requiring your signature
- 2 Tvosceratios nayoccurdepending on your system settings

a

3 Select "NewPKS#12digital Diffle" then didk Next.

5 Young receive a compatibility warring Click Yes If not, go to step 7.



- 6 Opywhatisinthe Unicode columnard paste into the ASCII. Any dra actes that are symbols, such as an amperstand sign, should be removed under the ASCII column
- 7. Frierapsswadforyourdigital ID Youvill needthis passwadeachtime you signadocument.
 Donot share with others



8 ClickFrish

9	Yuwil nowbeasledtosignthedounent. EnteryourpasswardanddickSign Dependingon
	the form, and which part of the form, you add your signature, this lods prior fields for editing

11. Yarsigatueshaldnowapparinthefield Torenoveyarsigratue, right dickanyar digital Dinthesigratue linevithinthe formandsay "Cearsigratue"
12 Fanessagepops out stating "This form is in a data collection workflow.", dreck the box "Do not show this nessage again" and dick CK
13 Fyorfomhasa"Schnit Fom" buttonat thetop